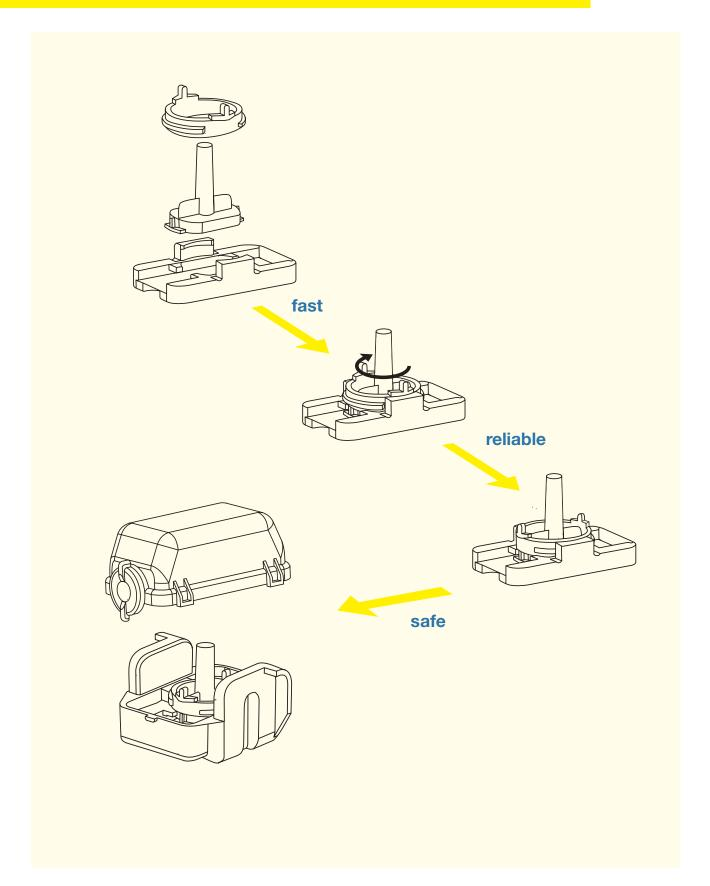
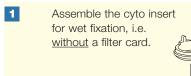
Perfect preparations – with the Hettich cyto system all it takes is a turn

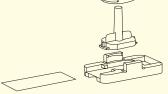




A Preparations with subsequent wet fixation



Secure the cyto chamber by turning the mounted fastening ring clockwise.





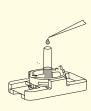


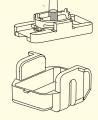


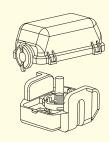
Fill in the sample.

Place the insert into the suspension.

Put on the lid.







Sedimentation

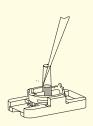
Centrifuge in a 4-, 6- or 8-place rotor, according to the centrifuge model.

Parameters of centrifugation may be learnt from the Hettich application notes available free of charge.

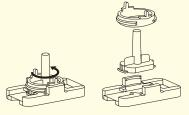


4 Pip

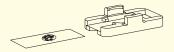
Pipette off the supernatant carefully.



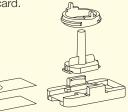
For disassembling the cyto insert turn the fastening ring anticlockwise.



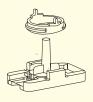
Fixate and stain the wet sediment.







Secure the cyto chamber by turning the mounted fastening ring clockwise. The diameter of the filter card exeeds the diameter of the cyto chamber! For this reason the supernatant is still in the chamber after centrifugation.



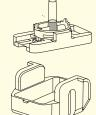




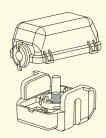
Fill in the sample.

Place the insert into the suspension.





Put on the lid.



3 Centrifuge in a 4-, 6- or 8-place rotor, according to the centrifuge model.

> Parameters of centrifugation may be learnt from the Hettich application notes available free of charge.



4 Pipette off the supernatant carefully.



Remove the fastening ring and the chamber.



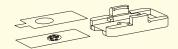
Slide carrier, slide and filter card remain in the cyto suspension in the centrifuge.

Centrifuge again for a short time. Residual liquid is absorbed by the filter card. The preparation dries quickly.



Take out the slide carrier with the dry prepartion for staining.

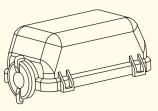




Sedimentation

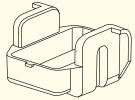


The Hettich cyto accessories in detail



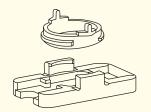
Lid

Cat. No. 1661



Suspension

Cat. No. 1660



Slide carrier with fastening ring

Cat. No. 1662

Cyto chambers		Cat. No.	Capacity ml	Ø mm / area mm
	Cyto chamber, single Filter card	1663 1675	1	6.2 / 30
	Cyto chamber, single Filter card	1664 1675	2	8.7 / 60
	Cyto chamber, single Filter card	1665 1675	4	12.4 / 120
	Cyto chamber, single Filter card	1666 1676	8	17.5 / 240
	Cyto chamber, triple Filter card	1667 1677	3 x 2	8.7 / 60
	Cyto chamber, quadruple Filter card	1668 1678	4 x 1	6.2 / 30

Andreas Hettich GmbH & Co. KG

Föhrenstr. 12 D-78532 Tuttlingen Germany

www.hettichlab.com info@hettichlab.com service@hettichlab.com Phone +49 (0)7461/705 -0 Fax +49 (0)7461/705 -1122

National Sales: -12 00 International Sales: -12 01 National Service: -12 02 International Service: -12 03

