# Fluorometric protein quantitation in black microplates

Irmgard Suominen, Thermo Fisher Scientific, Finland

This application note describes the suitability of Thermo Scientific black and black clear bottom microplates for fluorometric protein quantitation. The measurements were performed with Thermo Scientific Fluoroskan Ascent and reagents from a commercial available kit.


# Introduction

Quantitation of proteins is a common analysis in a wide variety of biological applications. There are several commercial kits available for this purpose. In this application note we used Quant-iT Protein Assay Kit (Molecular Probes). The Quant-iT protein reagent is fluorescent when bound to a protein. To determine the concentration of a protein the fluorescence can be compared to a standard curve.

We tested the suitability of Thermo Scientific universal binding black 96-well plate and black clear bottom 96-well plate (tissue culture treated) for use with this kit. Also competitor's black universal binding plates were included in the testing.

# **Experimental**

The assay was performed according to the manufacturer's instructions for use with the bovine serum albumin (BSA) standards that were included in the kit. The concentrations ranged from 0 to 500 ng  $\mu l$ -1, which represented 0 to 5  $\mu g$  well-1. The fluorescence was measured using Thermo Scientific Fluoroskan Ascent with filter pair excitation 485 nm and emission 584 nm. The background fluorescence of the plates was measured in a similar way.





#### **Results and discussion**

The measured fluorescence intensity was plotted against the BSA mass ( $\mu g$ ) (Fig. 1). The obtained standard curve had a sigmoidal shape. The standard curve was similar for all used microtiter plates. This indicates that all plates were suitable for use with Quant-iT Protein Assay Kit.

The signal to noise ratio of the measured fluorescence was calculated for Thermo Scientific black plates and black clear bottom plates. The results are shown for 1, 3 and 5 µg BSA (Fig. 2). The ratio varied from 4 to 32 for Thermo Scientific black clear bottom plates and from 8 to 69 for Thermo Scientific black plates. This illustrates that the black plate gave higher signals than the clear bottom plates. The clear bottom plates however are a good choice when combining protein quantitation with direct microscopic observation.

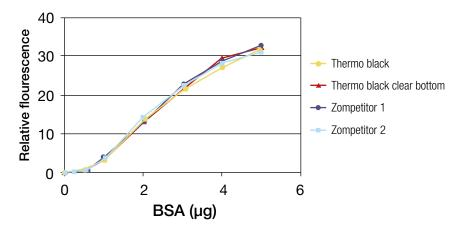


Figure 1. BSA standard curve with Quant-iT protein assay kit.

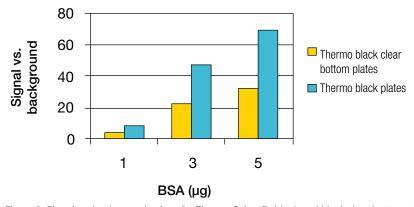


Figure 2. Signal vs. background values for Thermo Scientfic black and black clear bottom plates for three different BSA quantities.

# thermoscientific.com

© 2014 Thermo Fisher Scientific Inc. All rights reserved. All trademarks are the property of Thermo Fisher Scientific Inc. and its subsidiaries. Specifications, terms and pricing are subject to change. Not all products are available in all countries. Please consult your local sales representative for details.

ANZ: Australia: 1300 735 292, New Zealand: 0800 933 966; Asia: China Toll-free: 800-810-5118 or 400-650-5118; India: +91 22 6716 2200, India Toll-free: 1 800 22 8374; Japan: +81-3-5826-1616; Other Asian countries: 65 68729717 Europe: Austria: +43 1 801 40 0; Belgium: +32 2 482 30 30; Denmark: +45 4631 2000; France: +33 2 2803 2180; Germany: +49 6184 90 6000, Germany Toll-free: 0800 1-536 376; Italy: +39 02 95059 554; Netherlands: +31 76 571 4440; Nordic/Baltic countries: +358 9 329 10200; Russia/CIS: +7 (812) 703 42 15; Spain/Portugal: +34 93 223 09 18; Switzerland: +41 44 454 12 22; UK/Ireland: +44 870 609 9203 North America: USA/Canada +1 585 586 8800; USA Toll-free: 800 625 4327

South America: USA sales support: +1 585 899 7198 Countries not listed: +49 6184 90 6000 or +33 2 2803 2000

